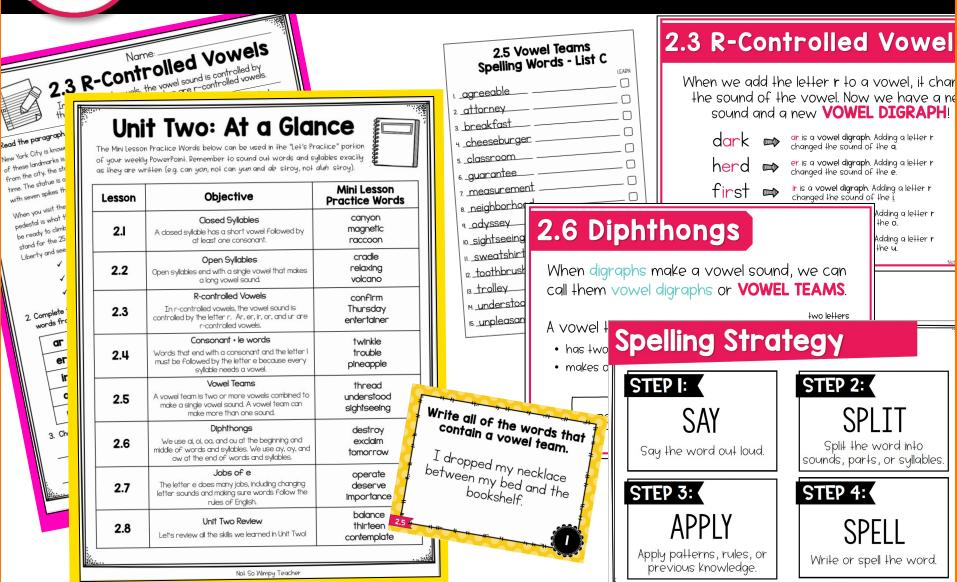


This unit includes 8 weeks of lessons, flexible enough to be taught even if you don't have a dedicated spelling block.





	vowel tec	V(vower m ca	DWEIT els combined to m n make more than	eq	MS ingle sound One	112
LIST A	LIST		LIST C		MIXED	
agree	agreeme	agreement		e		_
bedroom	n already	already			agreeable	e
beetle	cartoon	y attorney n breakfast		\rightarrow	already	_
between	cheerful		cheeseburger		bedroom	
bookshelf	chimney	\dashv		\neg	beetle	
degree	heaven	+	classroom	\perp	breakfast	
feather	instead	+	guarantee	\perp	cartoon	
heavy		- 1	neasuremen		cheerful	
honey	journey	ne	eighborhood	4	chimney	1
jersey	mushroom	\perp	odyssey		instead	
monkey	overlook	s	ightseeing	j	ourney	
school	oversee	S	weatshirt		nonkey	
3011001	referee	to	oothbrush		ж	





common

contest

happer

insec perfe

rib

dir

gar

۱e

Differentiated spelling lists allow students to work at their level, or you can use the mixed spelling list for the whole class.

2.6 Diphthongs Spelling Words - Mixed

	LEARN
ı <u>account</u>	
2 <u>avoid</u>	
3. boasted	
4 <u>destroy</u>	
5. employ	
6. <u>exclaim</u>	
7. <u>loathe</u>	
8. <u>lounge</u>	
q <u>mainly</u>	
10. payment	
powerful	
sn <u>owman</u>	

2.6 Diphthongs

We use ai, oi, oa, and ou at the beginning and middle of words and syllables. We use ay, oy, and ow at the end of words and syllables.



Dear Families,

This week, we are learning about diphthongs, which are a special type of vowel team. When we say the sound made by a diphthong, one vowel sound "slides" into the next. For example, in the word stay, the ay sound is actually a combination of two vowel sounds. (Try saying the sound slowly and think about how your mouth moves!) While we still consider diphthongs one sound when we split words into sounds and syllables, it is helpful to understand what they are.

This week, we will work with diphthongs that all use a similar rule. We use al, ol, oa, and ou at the beginning and middle of words and syllables. We use ay, oy, and ow at the end of words and syllables. For example, we spell the word road with the digraph oa because it is in the middle of a word. We spell the word arrow with the digraph ow because it is at the end of a word.

Remember to use our spelling strategy to practice words at home:

SAY. Say the word out loud.

SPLIT. Split the word into sounds, parts, or syllables.

APPLY. Apply rules, patterns, and prior word knowledge.

SPELL. Spell or write the word.

Below are your child's spelling words. Save this list! You will need it for at-home practice and homework!

account	exclaim	powerful
avoid	loathe	snowman



Includes a weekly family skill letter connecting school to home.

Let's Review!

- 1. What VOWEL TEAM is in the word below?
- 2. What kind of **SYLLABLES** are in this word?
- 3. Which syllable is STRESSED (accented)?

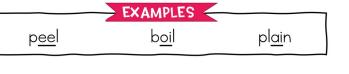
beetle

2.6 Diphthongs

When digraphs make a vowel sound, we can call them vowel digraphs or **VOWEL TEAMS**.

A vowel team:

- has two letters
- makes one vowel sound



Not So Wimpy Teach

two letters

one vowel sound

Let's Practice!

Did you find the LONG A VOWEL SOUNDS?

Word	Where is the long vowel sound?
delay	at the <u>end</u> of a <u>word</u>
sprain	in the <u>middle</u> of a <u>word</u>
playground	at the <u>end</u> of a <u>base word</u>

Wrap It Up!



Turn and talk:

Why do these words use different vowel teams even though they rhyme?

road mowed

Hint: Think about where the vowel sounds are!



Each week begins with a PowerPoint mini lesson to introduce and practice the skill. Review is spiraled throughout each unit.

1.5 Consonant Blends

A **CONSONANT BLEND** is a group of consonants that blend together. Each consonant makes a sound.

rst - is a consona

- ✓ The letters r, consonants.
- ✓ The consonar smoothly.
- ✓ Each consona



Turn and talk: In the

✓ The letters r. I.5 Consonant Blends

This week, we will focus on CONSONANT

BLENDS at the beginni

drip sp

1.5 Consonant Blends

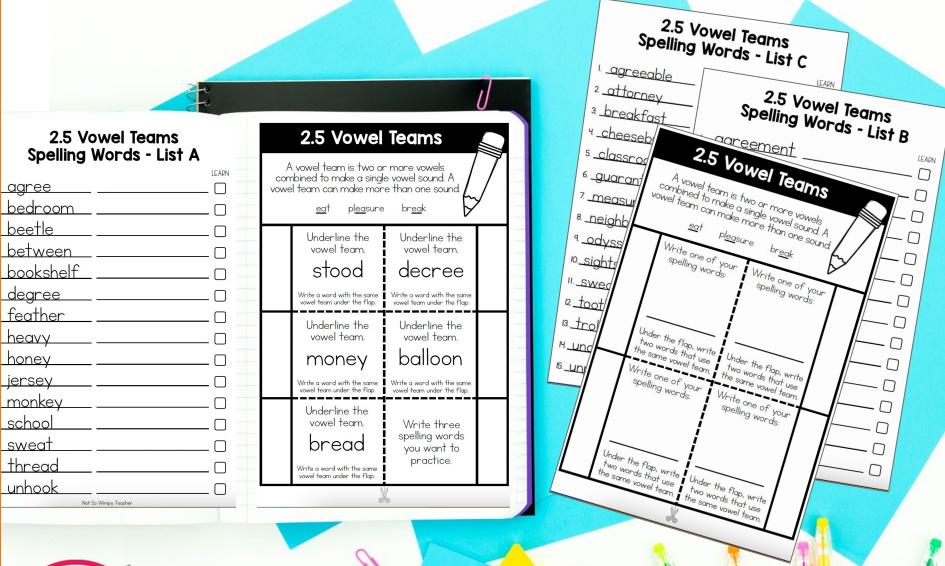
When we are spelling words with **CONSONANT BLENDS**, it is important to listen for <u>every</u> sound!

My dad _____ his coffee beans every morning.

grids rinds grinds grins



Aligns with the science of reading through phonemic awareness, as well as phonics and word recognition, providing a systematic approach to teaching spelling.

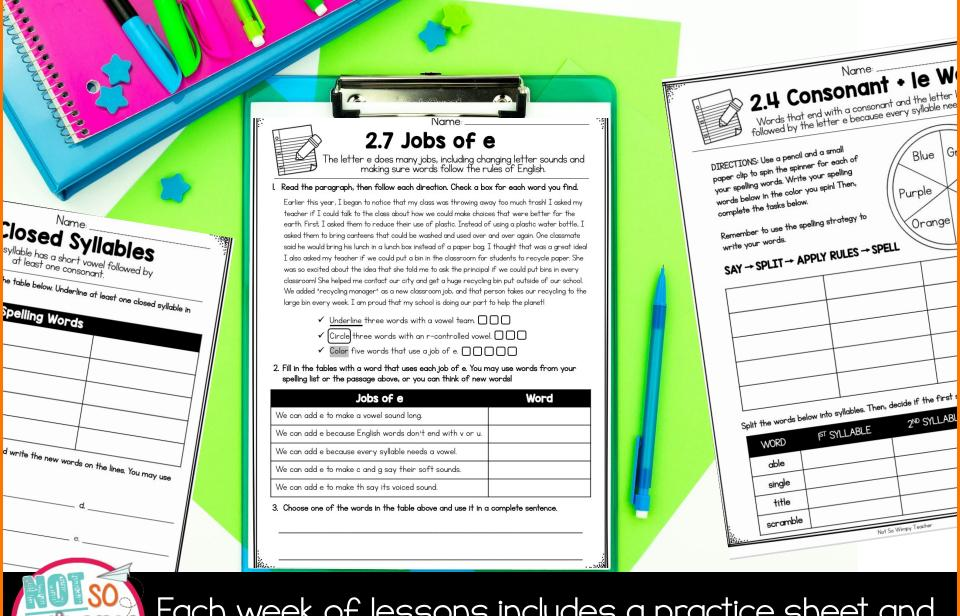




Choose from two interactive notebook activities each week to practice the skill and spelling words.



lask cards provide a fun, interactive way to practice spelling words and skills. Use one recording booklet for the whole unit!



Each week of lessons includes a practice sheet and an optional homework sheet.



Assessments test students on both their spelling list and the weekly skill. Answer keys are included!

PowerPoint Mini Less

ini lesson introduces the skill for the week. You will also introduce g lists at this time. You will need approximately 20 minutes for this

rovide students with their spelling list/family letter. Ask them wha about their words and if they can guess this week's spelling skill.

artner Practice Routine

its can use the spelling strategy during daily partner practice. If s, spend five minutes at the start of every spelling lesson using er practice routine. You can also use this routine any time you xtra minutes available!

Students will use the words in their spelling notebooks from Day 1.

Students will work with partners and swap spelling books. Student 1 will read the first word to their partner. Student 2 will spell the word aloud using the spelling strategy: Say, Split, Apply, Spell.

3. If a student spells the word incorrectly, their partner can share the correct spelling and check the box under "learn." This word can then be practiced the next day during partner practice.

auizzing each other on words.

Spelling Words - L

digraph

school

shadow

whale

whisper

wrestle

Schedule Options

This flexible program can be incorporated with any schedule, even if you don't have a daily block of time dedicated to direct spelling instruction. Here are some sample schedules. Use the included Lesson Plan Template to plan out your schedule each week. Note: Days do not need to be taught consecutively. E.a., on a 2-day schedule, Day 1 could be Monday and Day 2 could be Friday.

5-day Schedule

o da / concumo		
Day I	PowerPoint mini lesson*	
Day 2	Partner practice + interactive notebook	
Day 3	Partner practice + task card scoot	
Day 4	Partner practice + practice sheet	
Day 5	Assessment	

4-Day Schedule

Day I	PowerPoint mini lesson*
Day 2	Partner practice + interactive notebook
Day 3	Partner practice + task card scoot
Day 4	Assessment
Options	Use the practice sheet as bell work, homework, or independent work.

3-day Schedule

Day I	PowerPoint mini lesson*
Day 2	Partner practice + task card scoot
Day 3	Assessment
Options	Use the interactive notebook activity as a center. Use the practice sheet as bell work, homework, or independent work.

2-Day Schedule

pelling Quick St which students will use which the start of each unit, you can led spelling prefest or a measure noosing. The pretest includes Unit One:

nteractive Notebooks

tive notebook activities to practice the weekly skill in addition to vords. There are two notebook activities (Mg) for each week o ral practice of the weekly skill, while the other focuses specific o that week's spelling words. Choose the option you prefer th isistent each week so that students know what to expect and

pend five minutes using the partner practice routine. Students elling notebooks which words they missed and will want to pro

complete an interactive notebook activity. I have kept the cuts idents can do this quickly! I have also printed these on half er. Each half-sheet will easily fit in either a standard spiral

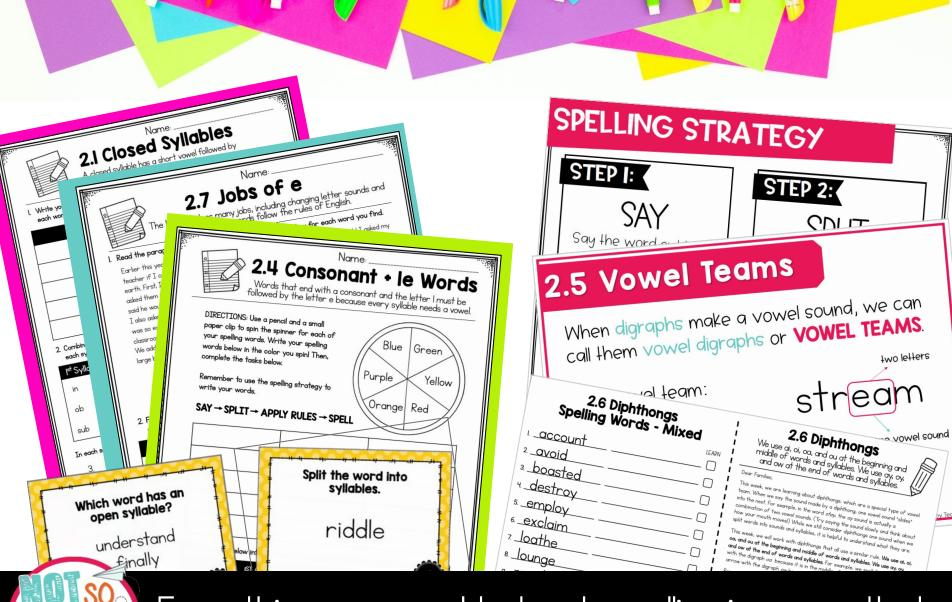
the top and bottom rectangles and cut along the cut lines. the sides of the flaps (see below) and glue the page into on the right page opposite to the week's spelling list. e number on the bottom of the page and update their Table

e notebook activity by following the directions written on

ated time for spelling, the notebook activity can be center, or as bell work Partner practice can take place at



Includes detailed instructions and sample schedules so you can choose how to best incorporate spelling into your day.



Everything you need to teach spelling in a way that is fun for your students and easy for you!