
# Second Grade Math Exit Tickets A Full Year of Standards-Based Exit Tickets

<b>gles</b> ns: Look at the arr angle, or side. Wri	Ans		the arrow is pointing to a MEASUREMENT Exit Tickets	BOM/AND STATE
7		Standard	Objective	Ticket Number
*		2.MD.I	Inch Tiles	1
			Inches with Rulers	2
			Inches with Rulers	3
Ø⁺_			Measuring with Feet	ч
			Measuring with Feet	5
NELANONOMIA.			Measuring Tape	6
2.GA.I			Inches and Feet	7
Quadrila <sup>*</sup>			Inches and Feet	8
			Centimeters	q
Directions: De quadrilateral		2.MD.2	Inches and Feet	Ю
			Inches and Yards	1
			Centimeters & Meters	12
			Centimeters & Meters	13
			Centimeters & Meters	н
			Centimeters & Meters	15
		2.MD.3	Estimating Length	16
			Estimating Length	17
		2.MD.4	Difference in Length	18
and the second second		2.MD.5	Word Problems	P
	W.W		Word Problems	20
	VUM00A005			
	Stan M	1111111111	NOT SO WIMPY TLACIUR	WWWWW



### TEACHER DIRECTIONS

#### WHAT IS INCLUDED:

2-DIGIT ADDITION 8

Standard

2.NBT.5

Exit Id

Addition with Place Value Bla

Addition with Place Value Blo

Addition with Number Lines

Addition with Number Line Addition with Expanded F

Addition with Expanded

Addition with Standard

Addition with Standard

Subtraction with Place

Subtraction with Place

Subtraction with Num

Subtraction with Nur

Subtraction with Exp

Subtraction with Ex

Subtraction with St

Subtraction with

Object

- Exit tickets for each 2<sup>nd</sup> Grade Common Core standard, (150 tickets total)
- A guide for each group of exit tickets that shows the skill, the covered standard, and the corresponding ticket number
- Answer keys for each exit ticket
- A chart to track which tickets you have used along with student progress

#### OPTIONS FOR USING EXIT TICKETS

- Use daily or weekly at the end of the class to assess students' understanding of a newly taught skill
- Assign to students to complete individually
- Remind students that exit tickets are not a test or a guiz, rather a guick check for understanding
- Have students hand you their exit ticket as they are lining up, and review each one immediately
- Use at the beginning of the class period to see how much students retained and understand from the previous lesson
- Alternatively, you can use these tickets as a preview of new material to see what students already know about a new topic
- Use the data from exit tickets to plan future instruction and prepare small group lesson plans

## Get started right away with teacher directions and an at a glance for each unit.

ASUREMENT cit Tickets

Objective

Rulera

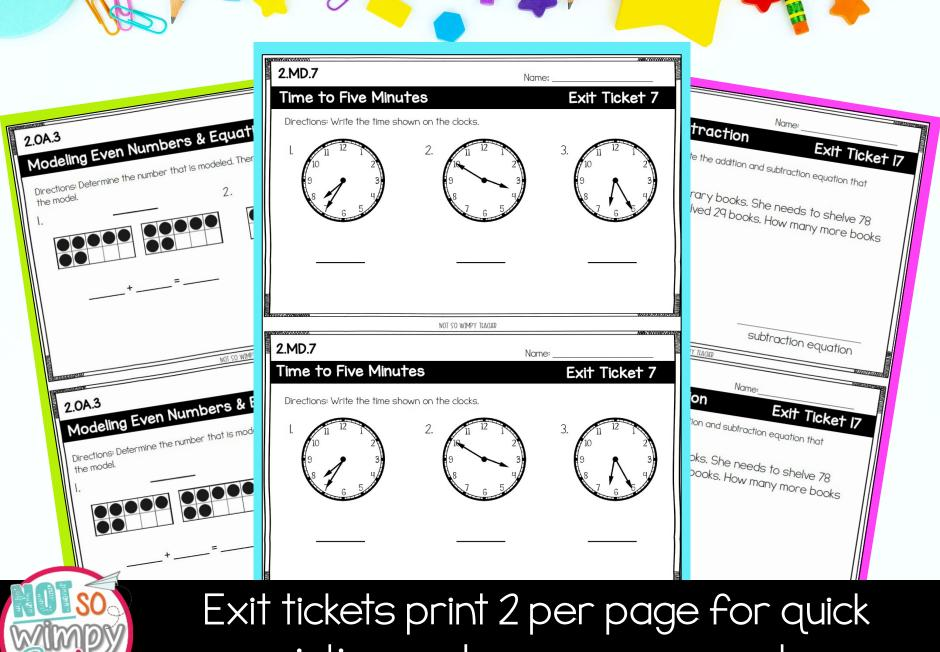
Rulers

th Feet

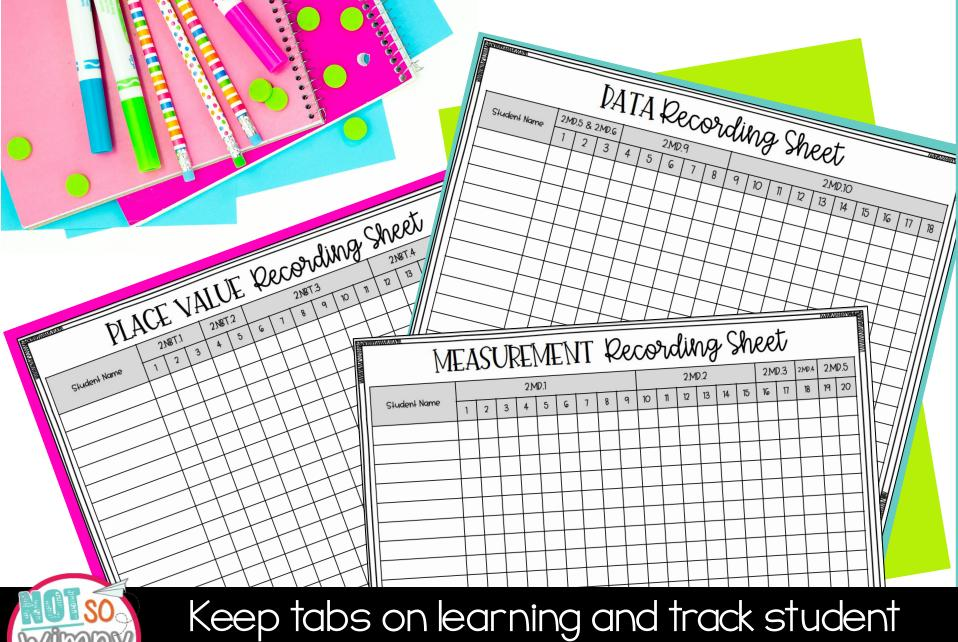
h Feet

Ticket Number

D



printing and zero paper waste.



data with included recording sheets.

